

Momentum Members' Survey 2016/17

Turnout

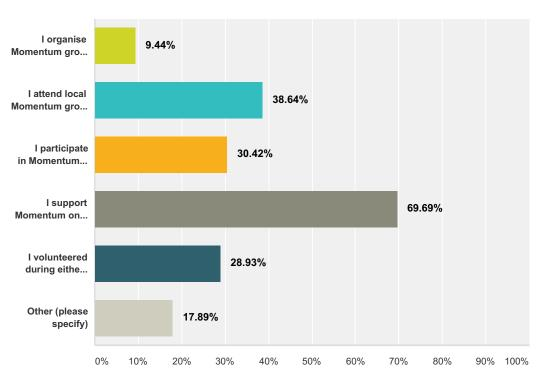
Number of Momentum members that were sent the survey: 20,076

Number of Momentum members that filled in the survey: 8,100

Percentage of Momentum members that filled in the survey: 40.35%

Q1 How are you currently involved in Momentum? (tick as many as are appropriate)

Answered: 7,785 Skipped: 315

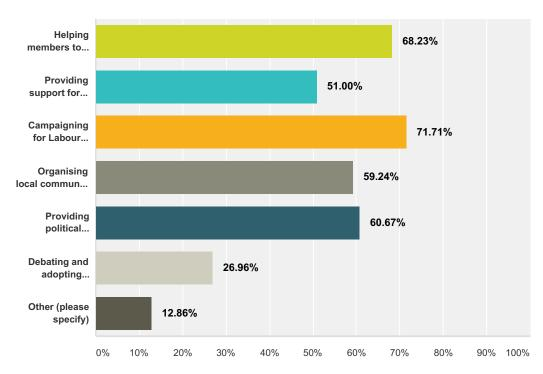


| swer Choices | Respons | es |
|--|---------|-------|
| I organise Momentum group meetings, activities and/or events (1) | 9.44% | 735 |
| I attend local Momentum group meetings (2) | 38.64% | 3,008 |
| I participate in Momentum events and campaigns (3) | 30.42% | 2,368 |
| I support Momentum on social media (4) | 69.69% | 5,425 |
| I volunteered during either the 2015 Jeremy Corbyn leadership campaign or the 2016 Jeremy for Labour leadership campaign (5) | 28.93% | 2,252 |
| Other (please specify) (6) | 17.89% | 1,393 |
| tal Respondents: 7,785 | | |

| Basic Statistics | | | | |
|------------------|---------|---------------|------------------|--------------------|
| Minimum | Maximum | Median | Mean 3.63 | Standard Deviation |
| 1.00 | 6.00 | 4.00 | | 1.33 |

Q2 What should be the priorities of Momentum in 2017?

Answered: 8,059 Skipped: 41

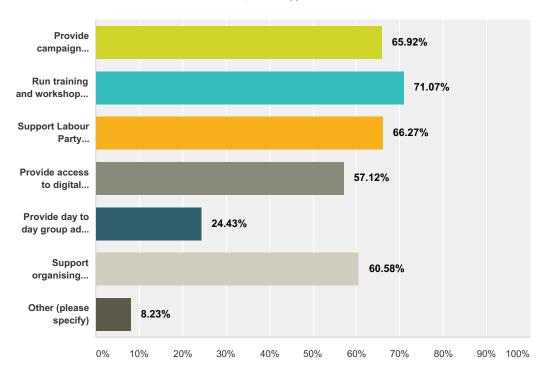


| Answer Choices | Responses | |
|---|-----------|-------|
| Helping members to become more active within the Labour Party (1) | 68.23% | 5,499 |
| Providing support for people to stand as Labour candidates (2) | 51.00% | 4,110 |
| Campaigning for Labour victories in elections (3) | 71.71% | 5,779 |
| Organising local community activities and campaigns (4) | 59.24% | 4,774 |
| Providing political education (5) | 60.67% | 4,889 |
| Debating and adopting national policies as Momentum (6) | 26.96% | 2,173 |
| Other (please specify) (7) | 12.86% | 1,036 |
| Total Respondents: 8,059 | | |

| Basic Statistics | | | | | |
|------------------|---------|--------|------------------|--------------------|--|
| Minimum | Maximum | Median | Mean 3.36 | Standard Deviation | |
| 1.00 | 7.00 | 3.00 | | 1.71 | |

Q3 How should Momentum's national office support local groups? (tick as many as appropriate)

Answered: 7,993 Skipped: 107

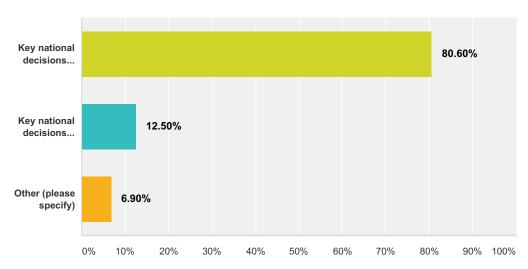


| Answer Choices | Respons | ies |
|--|---------|-------|
| Provide campaign materials, resources and a network of speakers (1) | 65.92% | 5,269 |
| Run training and workshops on activism, campaigning and political education (2) | 71.07% | 5,681 |
| Support Labour Party engagement with information, resources and mentoring (3) | 66.27% | 5,297 |
| Provide access to digital technology to support campaigning, including online discussion platforms and phone-canvassing technology (4) | 57.12% | 4,566 |
| Provide day to day group admin support (5) | 24.43% | 1,953 |
| Support organising activities, campaigns and events in your local area (6) | 60.58% | 4,842 |
| Other (please specify) (7) | 8.23% | 658 |
| Total Respondents: 7,993 | | |

| Basic Statistics | | | | | |
|------------------|---------|--------|------|--------------------|--|
| Minimum | Maximum | Median | Mean | Standard Deviation | |
| 1.00 | 7.00 | 3.00 | 3.33 | 1.79 | |

Q4 How should key national decisions be taken in Momentum?

Answered: 7,973 Skipped: 127



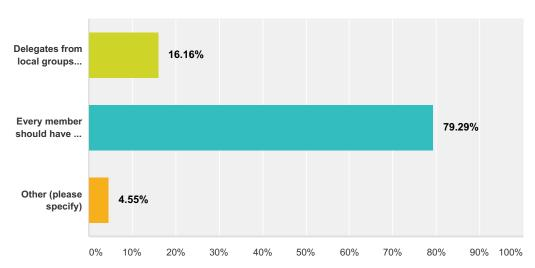
Responses

| Key national decisions should be other accessible means. (1) | made by all members via | a One Member One Vote, w | here every member of M | fomentum is able to vote online or by | 80.60% 6,42 |
|--|-------------------------|------------------------------|------------------------|---------------------------------------|--------------------|
| Key national decisions should be (2) | made at regional and na | tional conferences and/or co | ommittees by delegates | elected by attendees at local groups. | 12.50% |
| Other (please specify) (3) | | | | | |
| otal | | | | | 7,97 |
| Basic Statistics | | | | | |
| Minimum .00 | Maximum 3.00 | Median 1.00 | Mean 1.26 | Standard Deviation | |

Answer Choices

Q5 How should Momentum members elect representatives to its democratic structures?

Answered: 7,997 Skipped: 103



| nswer Choices | Responses | |
|---|-----------|-------|
| Delegates from local groups should elect representatives (1) | 16.16% | 1,292 |
| Every member should have a vote in electing representatives (2) | 79.29% | 6,341 |
| Other (please specify) (3) | 4.55% | 364 |
| otal | | 7,997 |

| Basic Statistics | | | | | |
|------------------|---------|--------|-------------|--------------------|--|
| Minimum | Maximum | Median | Mean | Standard Deviation | |
| 1.00 | 3.00 | 2.00 | 1.88 | 0.44 | |

members' survey

Q6 Do you have any comments, ideas or suggestions for Momentum in 2017?

Answered: 3,369 Skipped: 4,731